IJAB ISSN: 1735-434X (print); 2423-4222 (online)

RESEARCH ARTICLE

Open access

Check List of Iran marine Cnidarians (Animalia, Cnidaria)

Maghsoudlou, A.

Iranian National Institute for Oceanography and Atmospheric Science (INIOAS), Tehran, Iran.

(Received: 1 Fabruary 2020; Accepted: 3 May 2020)

Abstract

There is an urgent need for quality control of marine species data published in domestic journals and open access databases. We extracted 149 accepted Cnidarian species after the quality control process on available published records on the OBIS data scheme. In total, 75 species belong to the hard corals (Scleractinia); 16 species belong to soft corals (Alcyonacea); 4 species of sea anemones (Actiniaria); 7 species of colonial anemones (Zoantharia); 24 species of thecate hydroids (Leptothecata); 2 species of athecate hydroids (Anthoathecata); 4 species of sea pens (Pennatulacea); 14 species of Siphonophora hydra, 2 species for Trachymedusae hydra and only one species for Narcomedusae. Our checklist can be considered as a reliable Cnidarian species list in future research and making a decision for biodiversity and conservation of corals in the country. We also updated species richness data on Iran hard corals to 75 species (Scleractinia).

Key words: Occurrence, Observation, Cnidaria, Darwin core format, OBIS.

INTRODUCTION

The available Iran marine species richness data are scattered in non-database information sources (i.e. research reports, scientific literature, university theses, books, and museum archives). These data are not readily available and lack of continuity between survey methodology and data reporting based on a unique and standard format, have made the resulting data vary in their quality and inefficient for providing meaningful information. Therefore, there is an urgent need to extract, standardize, and evaluate these marine occurrence records based on acceptable international format and standard (Maghsoudlou *et al.*, 2019). The next step is creating a reliable marine biodiversity database, with particularattention on the Persian Gulf and the Gulf of Oman where high maritime activities, as the major waterways for oil and gas transport (Pak & Farajzadeh, 2007), threaten the biodiversity of these environments.

Ocean Biogeographic Information System (OBIS) provides the world's largest scientific knowledge base on the diversity, distribution and abundance of all marine organisms in an integrated and standardized format that is called the OBIS scheme. Iranian National Institute for Oceanography and Atmospheric Science (INIOAS) joined to the OBIS (PEGO-OBIS) in 2013, to provide and publish occurrence data of the Iranian parts of the Persian Gulf and the Gulf of Oman biota. The present review data paper provides a first Cnidarian checklist which is processed based on the OBIS species data format. Due to lack of the eight occurrence OBIS terms in some records (e.g. GPS coordinates, event date, etc.), we ignore data before 2006, so the temporal range of the occurrence data is from 2006-2016.

*Corresponding Author: wahabbio@gmail.com



MATERIAL AND METHODS

The presence of Cnidarian occurrence data is part of a big project co-funded by the Iran National Science Foundation and Iranian National Institute for Oceanography and Atmospheric Science (project grant number: INIOAS: 392-011-05 & INSF: 97004513). Through the project, the available occurrence data for Iranian parts of the Persian Gulf and the Gulf of Oman were extracted from reliable information sources up to 2016. The extracted data were standardized based on the OBIS data format, which is an international body of standards for species richness data, to create a reliable species checklist. Finally, 149 accepted Cnidarian species were retrieved from 555 standardized occurrence records.

Geographic coverage

The geographic range of our extracted data is from the Iranian coasts of the Persian Gulf and the Gulf of Oman (25.324 and 30.145 Latitude; 49.175 and 60.908 Longitude, Fig. 1).

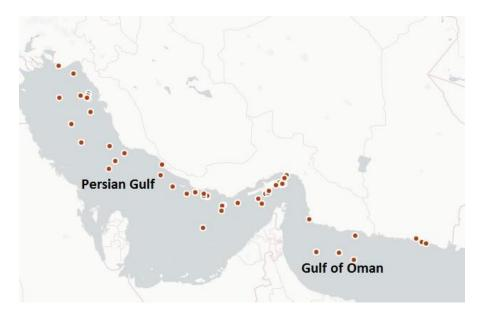


FIGURE 1. Distribution of Cnidarian occurrence records along the Iranian waters of the Persian Gulf and the Gulf of Oman.

The following three steps are taken in the present study:

- Data extraction
- Data standardization based on the OBIS occurrence data scheme.
- WORMS taxon match and Quality control

Data extraction

Available occurrence data were extracted from national and international scientific open access databases including Iranian Research Institute for Information Science and Technology (2012), Data bank of Iranian magazines (2011), Scientific Information Database (2011), Iranian Conferences Specialized Publisher (2012), Global Biodiversity Information Facility, GBIF (2012), Google Scholar (2011), Ocean Biogeographic Information System, OBIS, (2012), ScienceDirect (2012), SeSam - Collection Management Database of the Senckenberg Museum (2012), LinkedIn (2013), ResearchGate (2013) and The Biodiversity Heritage Library (2013). Academic libraries were also directly visited and relevant information was recorded.

Data standardization

The OBIS (2016) data scheme was used as a platform to organize our extracted Cnidarian data. The OBIS data scheme is based on the ratified Darwin core terms (DwC) which are a body of standards to create a common language for documenting and publishing data about species registers. DwC terms correspond to the column names of your dataset, and OBIS currently has eight required DwC terms. These terms and their definitions are listed in table 1 (Darwin Core Occurrence terms 2013). To create a reliable checklist data, we ignored those data which have not the entire eight mandatory OBIS-DwC occurrence terms (e.g. GPS coordinates, event date, etc.). Therefore, the presented Cnidarian occurrence data is limited to 2006-2016.

TABLE 1. OBIS-DwC terms and definitions (https://dwc.tdwg.org/terms/).

OBIS-DwC term	Definition
ScientificName	Contain the originally recorded scientific name, even if the name is currently a synonym.
ScientificNameID	An identifier for the nomenclatural (not taxonomic) details of a scientific name. the ID is given
	from WoRMS LSID
BasisOfRecord	The specific nature of the data record and include:
	<i>PreservedSpecimen:</i> when specimen is deposited in a collection (add institution Code,
	collectionCode and CatalogNumber)
	FossilSpecimen: for fossil materials
	<i>LivingSpecimen:</i> an intentionally kept/cultivated living specimen e.g. in an aquarium or culture collection
	HumanObservation: e.g. bird sighting, benthic sample but specimens were discarded after
	counting.
	MachineObservation: sensors, e.g. DNA sequencers, image recognition.
OccurrenceID	Globally unique based on the below format:
	urn:catalog:[institutionCode]:[collectionCode]:[catalogNumber or autonumber in the absence of a catalogNumber
OccurrenceStatus	A statement about the presence or absence of a taxon at a Location.
DecimalLongitude	The geographic longitude (in decimal degrees, using the spatial
	Reference system given in geodeticDatum) of the geographic center of a Location. OBIS recommended practice: EPSG:4326
DecimalLatitude	The geographic latitude (in decimal degrees, using the spatial
DeemanDutituue	Reference system given in geodeticDatum) of the geographic center of a Location.
EventDate	The date-time or interval during which an Event occurred. VerbatimEventDate (not
2,0112,000	recommended).0BIS recommended ISO 8601format for date recording.

Quality control and data cleaning

Quality of the extracted Occurrence data was controlled by the WORMS's taxon match system (WORMS Taxon Match 2013) and DwC terms (Darwin Core Occurrence terms 2013). Only 555 occurrence records from various information sources had all mandatory OBIS fields. As a result, the temporal range is from 2006 to 2016 due to a lack of reliable occurrences (Suppl. material 1).

RESULTS

We extracted 149 accepted Cnidarian species after the quality control process. The result shows 75 species belong to the hard corals (Scleractinia); 16 species belong to soft corals (Alcyonacea); 4 species of sea anemones (Actiniaria); 7 species of colonial anemones (Zoantharia); 24 species of thecate hydroids (Leptothecata); 2 species of athecate hydroids (Anthoathecata); 4 species of sea pens (Pennatulacea); 14 species of Siphonophora hydra, 2 species for Trachymedusae hydra and only one species for Narcomedusae.

Within the Scleractinian corals (Scleractinia order), Acroporidae and Merulinidae are the most abundant families and representatives of *Acropora* followed by *Favites* and *Porites* are the most diverse species in the studied area (Table 2, Figs. 2, 3).

40	IRANIAN JOURNAL OF ANIMAL BIOSYSTEMATICS Vol.16, No.1
TABLE ? Irania	n accepted Cnidarian species of the Persian Gulf and the Gulf of Oman (2006 to early 2017).
	Ansari, et al. 2014; Azad, 2010; Attaran et al. 2012; Nouri Koupaei et al. 2013; Moghadam et
al., 2011)	
1.	Anthothoe spp.
2.	Stichodactyla spp.
З.	Stichodactyla haddoni
4.	Stichodactyla tapetum
Alcyonacea 2011)	(Azad, 2010; Tesieh et al., 2012; Namin & Van Ofwegen, 2009; Benayahu & McFadden,
1.	Aldersladum sodwanum
2.	Astrogorgia fruticosa
3.	Dendronephthya spp.
4.	Echinogorgia spp.
5.	Echinomuricea spp.
6.	Euplexaura spp.
7.	Euplexaura plana
8.	Junceella juncea
9.	Menella spp.
10.	Muricella spp.
11.	Paraplexaura spp.
12.	Sarcophyton minusculum
13.	Sinularia spp.
14.	Sinularia erecta
15.	Subergorgia suberosa
16.	Trimuricea reticulata
Ant	hoathecata (Ansari <i>et al</i> . 2014; Elkuh <i>et al.</i> , 2011)
1.	Octotiara spp.
2.	Slabberia spp.
Lep	tothecata (Elkuh et al., 2011)
1.	Aequorea spp.
2.	Aequorea forskalea
3.	Aequorea parva
4.	Clytia hemisphaerica
5.	Cuvieria spp.
6.	Dipleurosoma
7.	Eirene spp.
8.	Eirene hexanemalis
9.	Eirene kambara
10.	Eirene mollis
11.	Eutima spp.
12.	Eutima gegenbauri
	Eutima gracilis
	Eutima levuka
15.	Eutima variabilis
16.	Eutimalphes pretiosa
4 7	

17. Halopsis ocellata

- 18. Irenium spp.
- 19. Malagazzia carolinae
- 20. Malagazzia taeniogonia
- 21. Octophialucium funerarium
- 22. Octophialucium indicum
- 23. Phialella spp.
- 24. Phialella quadrata

Narcomedusae (Nouri Koupaei et al., 2013)

1. Solmundella bitentaculata

Pennatulacea (Elkuh et al. 2011; Namin & Van Ofwegen, 2009)

- *1. Cavernularia* spp.
- 2. Pteroeides spp.
- 3. Veretillum spp.
- 4. Virgularia spp.

Scleractinia (Agah, 2012; Fard Yazani *et al.*, 2014; Geitanchi & Mostafavi, 2011; Karimi *et al.* 2007; Kavousi *et al.* 2011; Maghsoudlou, 2008; Rahimi & Mostafavi, 2011; Rahmani & Rahimian, 2013; Sadeghi & Loghmani, 2009; Shojae *et al.*, 2010; Samiei *et al.*, 2013; Mostafavi *et al.*, 2007)

- 1. Acanthastrea echinata
- 2. Acanthastrea hemprichii
- 3. Acropora spp.
- 4. Acropora arabensis
- 5. Acropora aspera
- 6. Acropora cervicornis
- 7. Acropora clathrata
- 8. Acropora downingi
- 9. Acropora horrida
- 10. Acropora mossambica
- 11. Acropora muricata
- 12. Acropora nasuta
- 13. Acropora tortuosa
- 14. Acropora valida
- *15. Anomastraea* sp.
- 16. Anomastraea irregularis
- 17. Coscinaraea spp.
- 18. Coscinaraea columna
- 19. Coscinaraea monile
- 20. Cyphastrea spp.
- 21. Cyphastrea chalcidicum
- 22. Cyphastrea microphthalma
- 23. Cyphastrea serailia
- 24. Dipsastraea favus
- 25. Dipsastraea matthaii
- 26. Dipsastraea pallida
- 27. Dipsastraea speciosa
- 28. Echinophyllia aspera
- 29. Echinopora gemmacea

30. Echinopora hirsutissima

31. Favia spp.

32. Favites spp.

33. Favites chinensis

- 34. Favites complanata
- 35. Favites pentagona
- 36. Favites spinosa
- 37. Favites vasta
- *38. Goniopora* spp.
- 39. Goniopora columna
- 40. Heterocyathus aequicostatus
- 41. Hydnophora pilosa
- 42. Leptastrea spp.
- 43. Leptastrea pruinosa
- 44. Leptastrea purpurea
- 45. Leptastrea transversa
- 46. Leptoria irregularis
- 47. Montipora spp.
- 48. Montipora aequituberculata
- 49. Montipora incrassate
- 50. Pavona spp.
- 51. Pavona decussate
- 52. Pavona diffluens
- 53. Pavona frondifera
- *54. Platygyra* spp.
- 55. Platygyra acuta
- 56. Platygyra daedalea
- 57. Plesiastrea spp.
- 58. Plesiastrea versipora
- 59. Pocillopora damicornis
- 60. Porites spp.
- 61. Porites compressa
- 62. Porites lobata
- 63. Porites lutea
- 64. Porites solida
- 65. Psammocora sp.
- 66. Psammocora contigua
- 67. Psammocora profundacella
- 68. Psammocora stellate
- 69. Pseudosiderastrea sp.
- 70. Siderastrea spp.
- 71. Siderastrea savignyana
- 72. Stylophora pistillata
- 73. Turbinaria peltata
- 74. Turbinaria reniformis

75. Turbi	75. Turbinaria stellulata		
Siphonophorae (Sadeghi & Loghmani, 2009)			
1.	Agalma elegans		
2.	Bassia bassensis		
З.	Chelophyes appendiculata		
4.	Chelophyes contorta		
5.	Diphyes chamissonis		
6.	Diphyes dispar		
7.	Eudoxoides mitra		
8.	Lensia conoidea		
9.	Lensia subtilis		
10.	Lensia subtiloides		
11.	Muggiaea atlantica		
12.	Muggiaea kochii		
13.	Sulculeolaria biloba		
14.	Sulculeolaria quadrivalvis		
Trachymedusae (Shojae et al., 2010)			
1.	Aglaura hemistoma		
2.	Liriope tetraphylla		
Zoan	tharia (Nouri Koupaei <i>et al.</i> , 2013; Tesieh <i>et al.</i> , 2012)		
1.	Palythoa spp.		
2.	Palythoa caribaeorum		
З.	Palythoa mutuki		
4.	Palythoa tuberculosa		
5.	Zoanthus spp.		
6.	Zoanthus sansibaricus		
7.	Zoanthus vietnamensis		

DISSCUSSION

Cnidaria Verrill, 1865 is a phylum under Kingdom Animalia with nearly 12000 accepted species. Global species richness within the reported Cnidarian orders in the present study is as follows: Scleractinia = 1610; Alcyonacea = 3410; Actiniaria = 1138; Zoantharia = 287; Leptothecata = 2076; Anthoathecata = 1300; Pennatulacea = 228; Siphonophora = 188; Trachymedusae = 53; Narcomedusae = 43 (WORMS, 2019). These data indicate that Alcyonacea and Leptothecata are more species-rich orders in comparison to the hard corals. Namin and van Ofwegen (2009) reported 31 soft coral species (Alcyonacea) for the Persian Gulf. However, our data show that half of them existon the Iranian coasts.

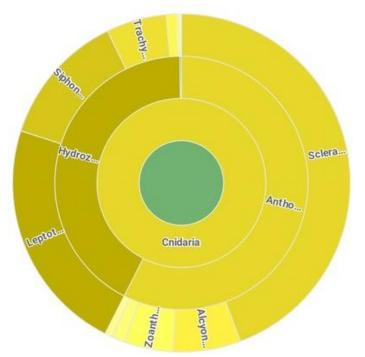


FIGURE 2. Taxonomic distribution of Cnidarian orders, extracted from reliable resources mentioned in table. 2 and the reference section of this study

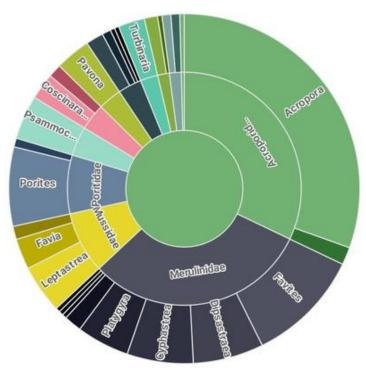


FIGURE 3. Taxonomic distribution of hard corals (Scleractinia), extracted from reliable resources mentioned in table 2 and the reference section of this study.

.

Half of the Cnidarian species represented here belong to hard corals. It reveals thathard corals, because of easier identification in comparison to other groups, and also for their vast distribution on 14 Iranian coast and Islands intertidal zone, are the favorite group to study among Iranian scientists, our hard corals species list confirms Riegl & Purkis (2012) remarks who stated that Iran has a rich coral fauna compared to Arabian neighbor countries of the Persian Gulf, probably the richest fauna in the Persian Gulf. Our data also updated species richness on whole Persian Gulf hard corals, has already been reported (Maghsoudlou, 2008; Maghsoudlou et al., 2008; Riegl & Purkis, 2012) up to 75 species. Nevertheless, the species richness in the Persian Gulf is almost 5 times lesser than the Red Sea, as DiBattista *et al.* (2016) recorded 365 scleractinian coral species from the Red Sea. Based on the IUCN (2020) 24 species of the presented hard corals are in the IUCN red list which emphasizes on the urgent need for more attention to Iranian coral ecosystems. Regular monitoring and creating a robust coral database not only for Iran, but also for the region can help us to conserve these valuable resources (Maghsoudlou et al., 2019). Moreover, establishing a robust open-access species database not only increase the accessibility and usability of data in science, but also can vastly improve our knowledge and also enable us to make more effective decisions about biological resource management (Costello & Wieczorek, 2014; Palacio, 2008). Among the countries surrounding the Indian Ocean, India is the only country that has a consistent marine biodiversity database (Wafar et al., 2011). Lack of skilled people, institutional, and technical capabilities are mentioned as the reason for asymmetric growth of marine biodiversity knowledge among Indian Ocean countries (Richmond, 2001, Wafar et al., 2011).

ACKNOWLEDGMENTS

I would like to express my special thanks form the Iran National Science Foundation and Iranian National Institute for Oceanography and Atmospheric Science for financial support of the project (project grant number: INIOAS: 392-011-05 & INSF: 97004513).

LITERATURE CITED

Agah, H., Alizadeh, H., Mehdinia, A., Saleh, A., Chegini, V., Amini Yekta., F., Hashtrouidi, S.M., 2012. Environmental Monitoring and data processing of the Oman Sea. Thesis. Iranian National Institute for Oceanography and Atmospheric Science, Iran. Tehran, 967 pp. [In Persian].

Ansari, Z., Seyfabadi, J., Owfi, F., Rahimi, M., Allee, R., 2014. Ecological classification of southern intertidal zones of Qeshm Island, based on CMECS model. Iranian Journal of Fisheries Sciences 13(1), 1-19.

Attaran, G., Javid, P., Shakouri, A., 2012. A study on morphology and phylogeny of the Carpet Anemone (Cnidaria: Anthozoa) in Chabahar Bay. Chabahar Maritime University, Chabahar, 123 pp. [In Persian].

Azad, S., Mostafavi, P.G., 2010. Symbiont clades with soft corals of Larak Island (Persian Gulf) Master thesis. Islamic Azad University., Science and Research Branch. Iran, Tehran, 121 pp. [In Persian].

Barth, H.J., Khan, N.Y., 2008. Biogeophysical setting of the Gulf. In Protecting the Gulf's marine ecosystems from pollution (pp. 1-21). Birkhäuser Basel.

Benayahu, Y., McFadden, C.S., 2011. A new genus of soft coral of the family Alcyoniidae (Cnidaria, Octocorallia) with re-description of a new combination and description of a new species. ZooKeys 84, 1-11. https://doi.org/10.3897/zookeys. 84.781.

Costello, M.J., Wieczorek, J., 2014. Best practice for biodiversity data management and publication. Biological Conservation 173, 68-73. https://doi.org/10.1016/j.biocon.2013.10.018.

Darwin Core Occurrence terms. 2013. http://rs.tdwg.org/dwc/terms/#occurrence.

Data bank of Iranian magazines. 2011. http://www.magiran.com. Accessed on: 2011-2-12.

Dataset/Occurrence. http://217.11.23.22:8080/ipt/ resource? r =inioas-marine-biotabenthose&v=1.5

DiBattista, J.D., Roberts, M.B., Bouwmeester, J., Bowen, B.W., Coker, D.J., Lozano-Cortés, D.F., Howard Choat, J., Gaither, M.R., Hobbs, J.P.A., Khalil, M.T., Kochzius, M., 2016. A review of contemporary patterns of endemism for shallow water reef fauna in the Red Sea. Journal of Biogeography 43(3), 423-439.

Elkuh, T.S., Sakhaei, N., Savari, A., Shenas, B.D., 2011. Cnidarian medusa identification in Bhrakan. Khoramshahr University. Iran. 112p. pp. [In Persian].

Fard Yazani, M., Mostafavi, P.G., Shahhosseiny, M.H., 2014. Comparative monitoring of dominant symbiont clades of Symbiodinium in reef-building corals of eastern Kish Island, Persian Gulf. New Cellular and Molecular Biotechnology Journal 4(16), 56-60.

Geitanchi, A.H., Mostafavi, P.G., 2011. Study on Symbiodinium clades of hard corals in Kish Island. Master Thesis. Islamic Azad University, Science and Research Branch, Iran-Tehran, 141 pp. [In Persian].

Global Biodiversity Information Facility (GBIF). 2012. https://www.gbif.org/ occurrence/ download/0002 031-170925132151566

Google Scholar., 2011. http://scholar.google.com. Accessed on: 2011-1-13.

Iranian Conferences Specialized Publisher. 2012. http://www.civilica.com

Iranian Research Institute for Information Science and Technology. 2012. http://ganj. Irandoc .ac.ir /front? tab= front. Accessed on: 2012-2-21.

IUCN. 2020. The IUCN Red List of Threatened Species. Version 2020-1. https://www.iucnredlist.org. Downloaded on 19 March 2020.

Karimi, E., Mostafavi, P.G., Shahhoseini, M.H., 2007. Symbiont clades with hard corals of Hengam. Islamic Azad University., Science and Research Branch, Tehran, 141 pp. [In Persian].

Kavousi, J., Seyfabadi, J., Rezai, H., Fenner, D., 2011. Coral reefs and communities of Qeshm Island, the Persian Gulf. Zoological Studies 50(3), 276-283.

LinkedIn. 2013. https://www.linkedin.com

Maghsoudlou, A., 2008. Hard Corals of the Iranian Coastal Waters of the Persian Gulf. Iranian National Center for Oceanography, Tehran, 112 pp. [In Persian].

Maghsoudlou, A., Araghi, P.E., Wilson, S., Taylor, O., Medio, D., 2008. Status of coral reefs in the ROPME sea area (The Persian Gulf, Gulf of Oman and the Arabian Sea). In: Wilkinson, C. (Ed.) Status of Coral Reefs of the World. Global Coral Reef Monitoring Network (GCRMN), Townsville. [ISBN 1447-6185].

Maghsoudlou, A., Momtazi, F., Nasiri, K., Pazooki, S., Molavi-Arabshahi, M., Sepahvand, V., Hekmatara, M., Khaledi, H., 2019. A review on the state of the biodiversity knowledge on Iran's southern seas: introducing a methodology to evaluate the validity of the reported cases. Marine Biodiversity 49(2), 563-581.

Moghadam, S., Shokri, M.R., Maham, H.R., 2011. Symbiont clades with sea anemone in Qeshm Island. Shahid Beheshti University, Iran, Tehran, 131 pp. [In Persian].

Mostafavi, P.G., Fatemi, S.M.R., Shahhosseiny, M.H., Hoegh-Guldberg, O., Loh, W.K.W., 2007. Predominance of clade D Symbiodinium in shallow-water reef-building corals off Kish and Larak Islands (Persian Gulf, Iran). Marine Biology 153(1), 25-34.

Namin, K.S., Van Ofwegen, L.P., 2009. Some shallow water octocorals (Coelenterata: Anthozoa) of the Persian Gulf. Zootaxa 2058(1), 1-52.

Nouri Koupaei, A., Mostafavi P.G., Fallah Mehrabadi, J., Fatemi, S.M.R., 2013. Preliminary survey of zoanthids diversity along the Iranian coastline of ROPME Sea Area. International Conference on Environmental Challenges in the Ropme Sea. Department of Environment, Kish Island, 665 pp.

Ocean Biogeographic Information System (OBIS)., 2016. http://iobis.org/

Pak, A., Farajzadeh, M., 2007. Iran's integrated coastal management plan: Persian Gulf, Oman Sea, and southern Caspian Sea coastlines. Ocean Coast Manage 9, 754-773. https://doi.org/10.1016/j.ocecoaman.2007.03.006

Palacio, M.C., 2008. The role of biodiversity databases in coastal conservation and resource management. Unpublished Master of Applied Science thesis, Auckland University of Technology, New Zealand.

Rahimi, A.F., Mostafavi, P.G., 2011. Symbiont clades with hard corals of Qeshm Island. Islamic Azad University, Science and Research Branch, Tehran, 141 pp. [In Persian].

Rahmani, M., Rahimian, H., 2013. Preliminary study on *Acropora* (Scleractinia: Astrocoeniina: Acroporidae) of the Persian Gulf, with emphasis on the north and northeastern areas. Turkish Journal of Zoology 37(3), 308-320.

ResearchGate. 2013. http://www.researchgate.org

Richmond, M., 2001. The marine biodiversity of the western Indian Ocean and its biogeography: how much do we know? In: Richmond, M.D., Francis, J., (Eds) Marine science development in Tanzania and eastern Africa. Proceedings of the 20th Anniversary Conference on Advances in Marine Science in Tanzania, Zanzibar, Tanzania, June/July 1999.

Sadeghi, P., Loghmani, M., 2009. New observation of three species of hard coral from Chabahar Bay (Oman Sea), Iran. Journal of Biological Sciences 9(8), 837-840.

Samiei, J.V., Dab, K., Ghezellou, P., Shirvani, A., 2013 some scleractinian corals (Scleractinia: Anthozoa) of Larak Island, Persian Gulf. Zootaxa 3636(1), 101-143. https://doi.org/10.11646/zootaxa.3636.1.5

ScienceDirect. 2012. http://www.sciencedirect.com. Accessed on: 2012-2-12.

Scientific Information Database. 2011. http://sid.ir. Accessed on: 2013-1-13.

SeSam Collection Management Database of the Senckenberg Museum., 2012. http://sesam. Senckenberg.de/page/index.htm

Shojae, F., Kamrani, E., Shokri, M.R., Ranjbar, M.S., Moradi, M., Hesni, M.A., 2010. New records of three hard coral species from north-east of Larak Island (Persian Gulf, Iran). 3. Marine Biodiversity Records, Gulf, Iran.

Tesieh, S.M., Attaran, F.G., Shakouri, A., 2012. Intertidal corals of Chabahar Bay. Chabahar Maritime University, Chabahar, 123 pp. [In Persian].

The Biodiversity Heritage Library. 2013. http://www.biodiversitylibrary.org

Wafar, M., Venkataraman, K., Ingole, B., Khan, S.A., LokaBharathi, P., 2011. State of knowledge of coastal and marine biodiversity of Indian Ocean countries. PLOS One 6(1), e14613. https://doi.org/10.1371/journal.pone.0014613

WoRMS. 2019. Cnidaria. Accessed at: http://www.marinespecies.org/aphia.php? p=taxdetails&id= 1267 on 2019-04-07

WORMS Taxon Match. 2013. http://www.marinespecies.org/aphia.php?p= match.