# RESEARCH ARTICLE



Open access

# Identification of three cephalopods from the Iranian waters of the Gulf of Oman (Continental shelf area)

Badali, R.<sup>1</sup>, Paighambari, S.Y.<sup>1\*</sup>, Zare, P.<sup>1</sup> and Abbaspour Naderi, R.<sup>2</sup>

<sup>1</sup>Fishing and Exploitation Department, College of Fisheries and Environment, Gorgan University of Agricultural Sciences and Natural Resources, Gorgan, Iran <sup>2</sup>Department of Capture Fisheries, Iranian Fisheries Organization, Tehran, Iran

(Received: 4 Febuary 2020; Accepted: 15 June 2020)

## Abstract

This study aimed to find new species of cephalopods in the Iranian waters of the Gulf of Oman. Two species of Oegopsida (*Abralia steindachneri* Weindl, 1912 and *Joubiniteuthis portieri* (Joubin, 1916)) and also one species of Sepiida (*Sepia omani* Adam & Rees, 1966) were identified. Samples were collected in March and April 2019, using a Myctophidae trawler. To capture *A. steindachneri* a two-panel bottom trawl (codend mesh size (A) equal to 60 mm) was used, while for *J. portieri* and *S. omani* a four-panel midwater rope trawl (codend mesh size (A) equal to 90 mm) was applied. Taxonomic studied on these rare cephalopods, in this region, would be helpful for protecting their stocks as well as safely exploitation them.

Key words: Abralia steindachneri, Cuttlefish, Joubiniteuthis portieri, Sepia omani, Squid.

# INTRODUCTION

Cephalopods are the smartest and the most complex invertebrates. Cephalopods have been living on the planet for about 500 million years and have fascinated humans for thousands of years (Hanlon *et al.*, 2018). The class Cephalopoda is subdivided into two subclasses named Coleoidea and Nautiloidea (Kröger *et al.*, 2011). Undoubtedly, subclass Coleoidea is more species-diverse and species-evolved in the class Cephalopoda (Kröger *et al.*, 2011; Voss *et al.*, 1998a; Voss *et al.*, 1998b); also, they have been become more interested in fishery purpose (Roper *et al.*, 1984). Coleoidea includes all living octopods, squids, and cuttlefishes, and also extinct forms such as belemnites (Hanlon *et al.*, 2018).

Cephalopods are an important component of both marine food webs and fisheries (Hunsicker *et al.*, 2010). As exploitation of commercial fish is increasing worldwide, low-harvest marine resources, such as Cephalopoda, are considered by many countries (Salahi-gezaz *et al.*, 2016). Moreover, Current demands have no historical precedent and ecosystems in which cephalopods are highly exploited as a targeted resource and as an ecological support service should be further evaluated to prevent the unsustainable development of marine fisheries within them. (Hunsicker *et al.*, 2010). In recent years, the three orders of Coleoidea Including Oegopsida, Myopsida, and Sepiida have participated in more than 50% of total cephalopods capture in the world (FAO website (online query), 2018). Therefore, the focus of researchers on these three orders indicates their importance (Adam & Rees, 1966; Rosa *et al.*, 2013a; Rosa *et al.*, 2013b). However, between 1997 and 2007, Cephalopods had been composed only one percent of RECOFI (Regional Commission for Fisheries including Islamic republic of Iran, Iraq, Bahrain, Qatar, Kuwait, Oman, UAE, and Saudi Arabia) captures in the Gulf of Oman and four percent in the Persian

\*Corresponding Author: sypaighambari@gau.ac.ir



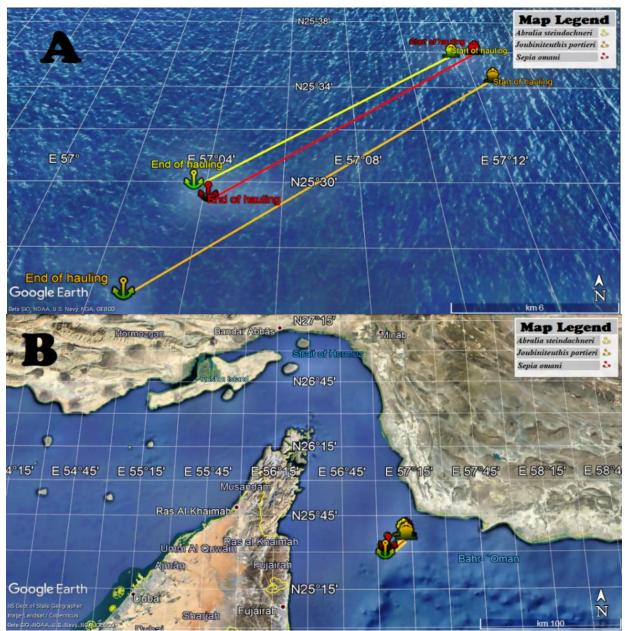
Gulf (FAO, 2010). So, this study aimed to find new species of cephalopods in the Iranian waters of the Gulf of Oman. The present study reports the first records of three cephalopods species from Iranian water bodies. These three species include *A. steindachneri* and *J. portieri* from the order Oegopsida and *S. omani* from the order Sepiida.

### MATERIAL AND METHODS

The sampling was done in March and April 2019. The specimens were captured by a Myctophidae trawler (namely Aria-Jahan). Its specifications were 40 meters LOA, 8.60 meters beam, 3.50 meters bow draft, 4.40 meters stern draft, 396 tones GRT, 149 tones NRT, and 1200 Hp power. Used net to capture *A. steindachneri* was a two-panel bottom trawl and for capturing *J. portieri* and *S.omani* four-panel midwater rope trawl due to net rip was used. Codend and cover mesh size of two-panel bottom trawl were 60 and 120 millimeters (A), But Codend and cover mesh size of four-panel midwater rope trawl were 90 and 160 millimeters (A), individually. The geographic coordinates of the hauling for *A. steindachneri*, *J. portieri* and *S. omani* were 25°35.400' N-57°11.459' E (start) & 25°29.600' N-57°03.740' E (end), 25°34.000' N-57°12.500' E (start) & 25°26.585' N-57°02.802' E (end), and 25°35.567' N-57°12.272' E (start) & 25°29.200' N-57°04.166' E (end), respectively (Fig. 1). Google Earth Pro software was applied to draw the studied area maps. *A. steindachneri*, *S. omani*, and *J. portieri*, were found at 3-31 meters above the bottom (depth of the trawl activity) where the average bottom depth was 220.5, 230.5, and 264 m, respectively. Hauling period for *A. steindachneri* was 3 o'clock after 12 noon, while for *J. portieri* and *S. omani* was about 4 o'clock before 12 noon. The geographical direction domain of the hauls was between 220 and 245 degrees.

*S. omani* and *J. portieri* were identified using valid identification keys, the first volume of Cephalopods of the world (Jereb & Roper, 2005) and the second volume of Cephalopods of the world (Jereb & Roper, 2010), respectively. Whereas *A. steindachneri* either for its small size or difficult to identify was initially preserved in 5% formalin, thoroughly washed with fresh water after returning to the laboratory, and transferred to 70% ethanol (Urbano & Hendrickx, 2018). Then, the aquatic genus was determined in the Tree of Life web project (Young & Tsuchiya, 2018). Next, species were identified by examining tentacle clubs, eye photophores, and integumental photophores (Tsuchiya, 2009). Finally, weight, mantle length, fin length, tentacle length, head length, arm length, and the round of body of all species were measured (plus sexuality). The latest taxonomy of each species was written, according to WoRMS's website (2019).

SST (°C) and CHL-a (mg/m<sup>3</sup>) data, were provided through the INCOD policy for Ocean and marine data management of the Iranian National Institute for Oceanography and Atmospheric Science same INIOAS (http://incod.inio.ac.ir). These parameters had been obtained from MODIS-Aqua atlas (since 2010). Wind velocity (m/sec), wind direction (Deg), wave height (m), and wave direction (Deg) were observed from Iranian waves estimation database of Port and Maritime Organization same PMO (http://77.77.77.42 in Persian). These parameters had been estimated by a suitable offshore wave buoy about 25°07' N-57°45' E. Concerning SST and CHL-a of the study area, the average of their monthly data was considered in the last decade (March also April). Besides, wind velocity, wind direction, wave height, and wave direction were taken into account when capturing operations of each species (daily average).



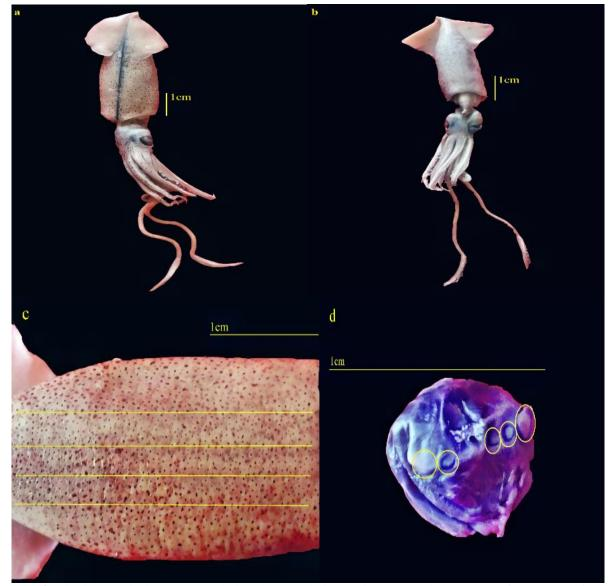
**FIGURE 1.** Geographical coordinates of studied area. A) hauling path for each species; B) study area in Iranian waters from north of the Gulf of Oman.

#### RESULTS

*Abralia steindachneri* Systematics: Phylum Mollusca Linnaeus, 1758; Class Cephalopoda Cuvier, 1795; Subclass Coleoidea Bather, 1888; Superorder Decapodiformes Young, Vecchione & Donovan, 1998; Order Oegopsida d'Orbigny, 1845; Family Enoploteuthidae Pfeffer, 1900; Genus Abralia Gray, 1849; Subgenus Abralia (Abralia) Gray, 1849; Species *Abralia (Abralia) steindachneri* Weindl, 1912.

*Joubiniteuthis portieri* or Joubin's squid Systematics: Phylum Mollusca Linnaeus, 1758; Class Cephalopoda Cuvier, 1795; Subclass Coleoidea Bather, 1888; Superorder Decapodiformes Young, Vecchione & Donovan, 1998; Order Oegopsida d'Orbigny, 1845; Family Joubiniteuthidae Naef, 1922; Genus Joubiniteuthis Berry, 1920; Species *Joubiniteuthis portieri* (Joubin, 1916).

Sepia omani or Oman cuttlefish Systematics: Phylum Mollusca Linnaeus, 1758; Class Cephalopoda Cuvier, 1795; Subclass Coleoidea Bather, 1888; Superorder Decapodiformes Young,



**FIGURE 2.** *Abralia steindachneri*: a) dorsal view; b) ventral view; c) integumental photophores from ventral view; d) eye photophores.

Vecchione & Donovan, 1998; Order Sepiida Zittel, 1895; Family Sepiidae Keferstein, 1866; Genus Sepia Linnaeus, 1758; Species *Sepia omani* Adam & Rees, 1966.

A. steindachneri (Fig. 2) diagnustic characters are: 1) six hooks on the ventral side of tentacle clubs, 2) four longitudinal stripes of integumental organs separated by photophore-less on the ventral mantle, and 3) five major complex organs on eyes including two large (terminal and opaque) organs also three intermediate (silvery) organs.

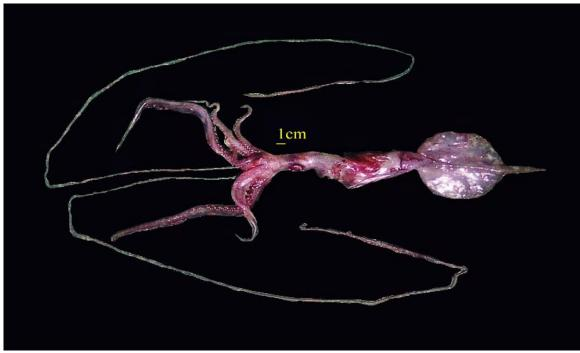


FIGURE 3. Joubiniteuthis portieri: dorsal view.

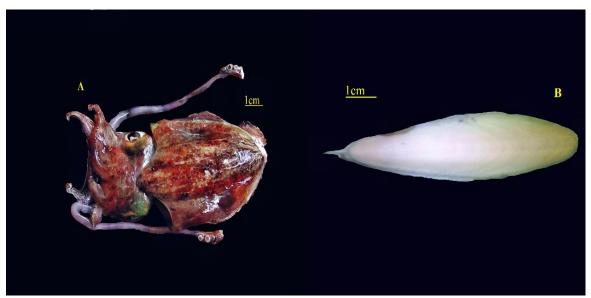


FIGURE 4. Sepia omani: A) dorsal view; B) dorsal view of cuttlebone.

*J. portieri* (Fig. 3) can be distinguished by: 1) a pair of extremely long and thin arms, 2) the thick and long tentacle (clubs), 3) narrow head, 4) long neck, 5) long tail, and 6) fins width and length are approximately equal

*S. omani* (Fig. 4) is recognizable with: 1) an oval mantle, 2) three suckers with different size in tentacle club, 3) light brown color, with dark brown transverse stripes in the dorsal mantle, and 4) Dorsal median rib, parallel sides, distinct lateral ribs, plus one long and pointed spine in the cuttlebone. The morphometric characteristics of the mentioned species are presented in Table 1. The extracted data from sea level, wind in the sea, moreover sea wave is given in Table 2.

Species	Characters								
	Sex	Weight	Round <sup>*</sup>	Lengths					
				Mantle	Fin	Tentacle	Head	Arm	
Abralia steindachneri	Female	10	34	43	17	78	15	36	
Joubiniteuthis portieri	Female	50	70	165	64	788	44	135	
Sepia omani	Male	80	112	83	72	175	28	31	

**TABLE 1.** Morphometric characteristics of present specimens (Weights are in grams and lengths also rounds are in millimeters).

\*Round the body.

**TABLE 2.** Some sea level, wind in the sea, and sea wave characteristics (SST in degree centigrade, CHL-a in milligram per cubic meter, wind velocity in meter per second, wind direction in degree, wave direction in degree, and wave height in meter).

Species	Sea level		Wind		Sea wave		
	SST (M <sup>a</sup> /A <sup>b</sup> )	CHL-a (M/A)	$\begin{array}{l} \text{velocity} \\ (D^c  \pm \\ S.D^d) \end{array}$	direction $(D \pm S.D)$	$\begin{array}{l} height \\ (D \pm S.D) \end{array}$	direction $(D \pm S.D)$	
All species	16-32.50/16-32.50	0.8-9/0.09-3.4	-	-	-	-	
Abralia steindachneri	-	-	3.44±1.79	248.7±115.59	0.43±0.17	151.71±77.05	
Joubiniteuthi	-	-	$1.8\pm0.77$	194±76.79	$0.14 \pm 0.01$	142.98±5.49	
s portiere Sepia omani	-	-	5.01±1.07	125.66±11.20	0.38±0.11	318.40±6.10	

<sup>a</sup> March since 2010 (limit); <sup>b</sup> April since 2010 (limit); <sup>c</sup> Daily average; <sup>d</sup> Standard Deviation

#### DISSCUSSION

The first record of *Abralia steindachneri* was in Shadwan Island in the Red Sea (Weindl, 1912). This species is quite large in comparison to the other congeners and has a mantle length of 50 mm. *A. steindachneri* is widely distributed in the Indo-West Pacific Ocean where it can be associated with shelf waters (Tsuchiya, 2018). Moreover, *A. steindachneri* is a mesopelagic species (Jereb & Roper, 2010). *Joubiniteuthis portieri* was reported for the first time from the Eeastern Central Atlantic Ocean (Joubin, 1916). The species is distributed in tropical, subtropical, and even temperate waters, especially in the Atlantic Ocean. *J. portieri* is a meso- to bathypelagic species (Jereb & Roper, 2010). The first observation of *Sepia omani* was in the South of the Gulf of Oman (Adam & Rees, 1966) and it is a neritic demersal species (Jereb & Roper, 2005). Other records of *S. omani* and *J. portieri* were from west of India (Sundaram, 2011) and east of Japan (Okutani & Kubota, 1972); respectively. While cuttlefish in Sundaram (2011) work is a *Sepia prashadi* sample (actually it is not *Sepia omani*).

Perhaps Melvill and Standen (1901) were one of the pioneers in terms of cephalopods studies in the Gulf of Oman that their study focused on the Mollusca of the Persian Gulf, Gulf of Oman and the Arabian Sea. Investigation of Rajabipour *et al.* (2001), after a century gap, was one of the recent and the most remarkable research in this case. They identified four species and one genus of squids in the Iranian waters of the Gulf of Oman (*Ancistrocheirus lesueurii, Liocranchia reinhardtii, Sthenoteuthis oualaniensis, Loligo duvaucelii, and Loligo sp*). According to the evidence provided by FAO (Jereb & Roper, 2005; Jereb & Roper, 2010; Jereb *et al.*, 2016), the species diversity of cephalopods in Iranian waters should be higher in the Gulf of Oman compared to the Persian Gulf. In this study, we have recorded three species *A. steindachneri, J. portieri*, and *S. omani* for the first time in Iran waters in the northwest Gulf of Oman. Hence, we believe that these findings would enhance our knowledge and understanding of the global distribution of these three species. Further studies are required to ventilate data on the likelihood of encountering more records in Iran. Probably, the paucity of cephalopods' records in Iran might be due to the lack of comprehensive samplings.

#### ACKNOWLEDGMENTS

The authors are thankful to Vice-Chancellor of Research and Technology of Gorgan University of Agricultural Sciences and Natural Resources (GAU). The Iranian Fisheries Organization is also appreciated for their assistance. The authors thank Dr. Clyde Roper for his cooperation. They specially thank Dr. Michael Vecchione for his guidance in identifying the Abralia genus. Also thank Mr. Nassarizadeh (shipowner), Mr. Ali Rabiee (captain), and all of the crews of Aria-Jahan vessel. Finally, thanks to Dr. Ebrahim Alizadeh, Mr. Abeedi, Mr. Siadatian, Mr. Nassari, and Mr. Alireza Badali for their helps.

### LITERATURE CITED

Adam, W., Rees, W.J., 1966. A review of the cephalopod family Sepiidae. Scientific Reports of the John Murray Expedition 1933–1934, 11, 486.

Food and Agriculture Organization of the United Nation (FAO), 2010. Regional Commission for Fisheries (RECOFI). Fourth meeting of the Working Group on Fisheries Management, 13.

Food and Agriculture Organization of the United Nation (FAO) website, 2018. http://www.fao.org/figis/ servlet/TabSelector#lastnodeclicked.

Hanlon, R., Vecchione, M., Allcock, L., 2018. Octopus, Squid, and Cuttlefish: A visual, scientific guide to the oceans' most advanced invertebrates. University of Chicago Press; First edition, 224.

Hunsicker, M.E., Essington, T.E., Watson, R., Sumaila, U.R., 2010. The contribution of cephalopods to global marine fisheries: can we have our squid and eat them too? Fish and Fisheries 11,421-438. DOI: 10.1111/j.1467-2979.2010.00369.x.

Jereb, P., Roper, C.F., 2005. Cephalopods of the world. An annotated and illustrated catalogue of cephalopod species known to date. Volume 1. Chambered nautiluses and sepioids (Nautilidae, Sepiidae, Sepiolidae, Sepiadariidae, Idiosepiidae and Spirulidae). FAO Species Catalogue for Fishery Purposes, FAO 4, 262.

Jereb, P., Roper, C.F.E., 2010. Cephalopods of the world. An annotated and illustrated catalogue of cephalopod species known to date. Volume 2. Myopsid and Oegopsid Squids. FAO Species Catalogue for Fishery Purposes, FAO 4, 605.

Jereb, P., Roper, C.F.E., Norman, M.D., Finn, J.K., 2016. Cephalopods of the world. An annotated and illustrated catalogue of cephalopod species known to date. Volume 3. Octopods and Vampire Squids. FAO Species Catalogue for Fishery Purposes, FAO 4, 370.

Joubin, L., 1916. Estudes préliminaires sur les Céphalopodes recueillis au cours des croisières de S.A.S. le Prince de Monaco. 4<sup>e</sup> Note: *Chiroteuthis portieri* nov. sp. Bulletin de l'Institut Océanographique 317, 1–10.

Kröger, B., Vinther, J., Fuchs, D., 2011. Cephalopod origin and evolution: a congruent picture emerging from fossils, development and molecules: extant cephalopods are younger than previously realised and were under major selection to become agile, shell-less predators. Bioessays 33, 602-613. DOI: 10.1002/bies.201100001.

Melvill, J.C., Standen, R., 1901. The Mollusca of the Persian Gulf, Gulf of Oman, and Arabian Sea, as evidenced mainly through the Collections of Mr. FW Townsend, 1893–1900; with Deacriptions of new

Species. In Proceedings of the Zoological Society of London. Oxford, UK: Blackwell Publishing Ltd 71, 327-460.

Okutani, T., Kubota, T., 1972. Rare and Interesting squid from Japan -I: Joubiniteuthis portiere (Joubin, 1916), the first occurrence from the Pacific (Cephalopoda: Oegopsida). Venus: The Japanese Journal of Malacology 31, 35–40.

Rajabipour, F., Valinasab, T., Rezvani Gilkolaei, S., 2001. Identification of different species of squids in Oman Sea (Iranian waters). Iranian Journal of Fisheries Sciences 3, 63-72.

Roper, C.F., Sweeney, M.J., Nauen, C.E., 1984. Cephalopods of the world. An annotated and illustrated catalogue of species of interest to fisheries vol. 3, FAO species catalogue, FAO 324.

Rosa, R., O'Dor, R., Pierce, G., 2013a. Advances in squid biology, ecology and fisheries: Part I- Myopsid squids. Nova Science Publishers Inc 333.

Rosa, R., O'Dor, R., Pierce, G., 2013b. Advances in squid biology, ecology and fisheries: Part II-Oegopsid squids. Nova Science Publishers Inc 319 p.

Salahi-gezaz, M., Paighambari, S.Y., Abbaspour Naderi R., 2016. Study on Length Structure, Catch Composition, and Catch per Unit Effort of Pharaoh Cuttlefish (*Sepia pharaonis*) Bottom Trawling in the Gulf of Oman. Journal of Oceanography 6, 69-76.

Sundaram, S., 2011. First record of the Oman cuttlefish, Sepia omani Adam and Rees, 1966 from Maharashtra waters. Marine Fisheries Information Service 210, 13-13.

Tsuchiya, K., 2009. *Abralia steindachneri* Weindl 1914. Version 26 July 2009 (under construction). http://tolweb.org/Abralia\_steindachneri/19648/2009.07.26 in The Tree of Life Web Project, http://tolweb. org/.

Urbano, B., Hendrickx, M.E., 2018. Offshore cephalopods (Mollusca: Cephalopoda) collected off the west coast of Mexico during the TALUD cruises. Molluscan research 39, 13-28. DOI: 10.1080/13235818. 2018.1495799.

Voss, N.A., Vecchione, M., Toll, R.B., Sweeney, M.J., 1998a. Systematics and biogeography of cephalopods. Volume I. Smithsonian Contributions to Zoology 277.

Voss, N.A., Vecchione, M., Toll, R.B., Sweeney, M.J., 1998b. Systematics and biogeography of cephalopods. Volume II. Smithsonian Contributions to Zoology 322.

Weindl, T., 1912. Vorlaufige mitteilung über die von S.M. Schiff 'Pola' im Roten Meere gefundenen Cephalopoden. Anzeiger der Kaiserlichen Akademic der Wissenschaften Mathematisch-Naturwissenschaftliche Klasse Wien 49, 270–275.

WoRMS Editorial Board, 2019. World Register of Marine Species. Available from http://www.marinespecies.org at VLIZ. Accessed 2019-09-06. Doi: 10.14284/170.

Young, R.E., Tsuchiya, K. 2018. Abralia Gray 1849. Version 29 March 2018 (under construction). http://tolweb.org/Abralia/19642/2018.03.29 in The Tree of Life Web Project, http://tolweb.org/.